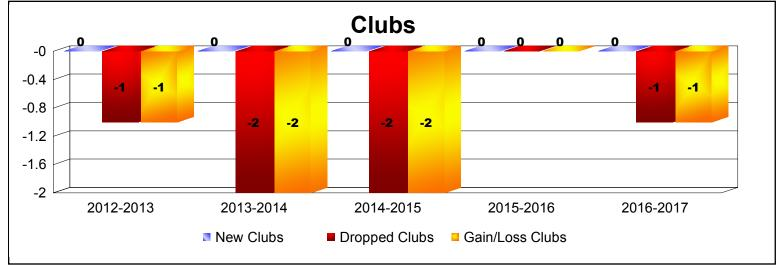
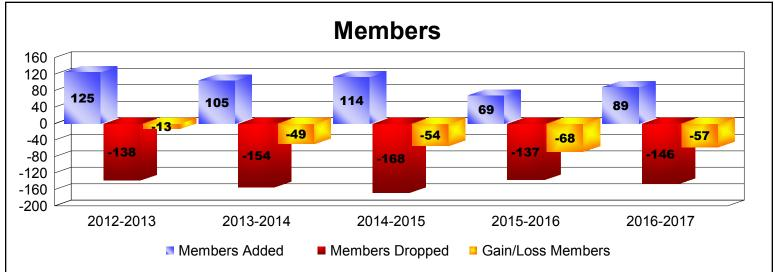
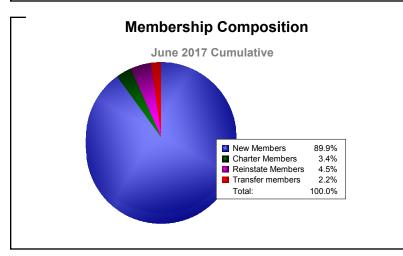
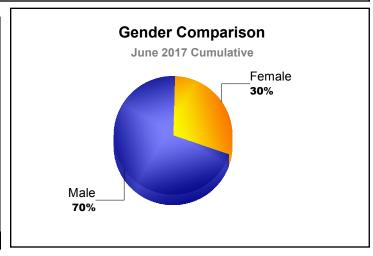
District 11 C1 As of June 2017 Cumulative

Year	New Clubs	Dropped Clubs	Gain/ Loss Clubs	New Members	Charter Members	Reinstate Members	Transfer Members	Total Member Added	Total Members Dropped	Gain/ Loss Members
2012-2013	0	-1	-1	111	0	8	6	125	-138	-13
2013-2014	0	-2	-2	97	0	5	3	105	-154	-49
2014-2015	0	-2	-2	99	0	12	3	114	-168	-54
2015-2016	0	0	0	58	1	4	6	69	-137	-68
2016-2017	0	-1	-1	80	3	4	2	89	-146	-57
Average	0	-1	-1	89	1	7	4	100	-149	-48









MBR0065 Page 1 of 1 7/21/2017 12:52:32PM